
### SYSTEM:

# **INDUSTRIAL-XL**

ART. 23005.XLF/.XLC/.XLT



Material	The main material of SUN BALLAST® ballasts is concrete, which allows low wear and tear over time and the ability to withstand even the most intense disturbances and different climatic conditions		
Compatible accessories	U-Block (23030.CRP), Sheathing (KGN23138)		
Application	Any type of flat roof with a slope of max. 5°, on the ground, on beaten earth, or on paved surfaces		
Angle of Inclination	5°	Module positioning	Vertical

Front Ballast Art. 23005.XLF			
Ballast weight	45 kg	Pallet dimensions	140 cm x 108 cm x h 32.5 cm
Quantity per pallet	12 pieces	Pallet weight	566 kg
Central Ballast Art. 23005.XLC			

Central Ballast Art. 23005.XLG			
Ballast weight	55 kg	Pallet dimensions	164.3 cm x 66.5 cm x h 63.5 cm
Quantity per pallet	10 pieces	Pallet weight	564 kg

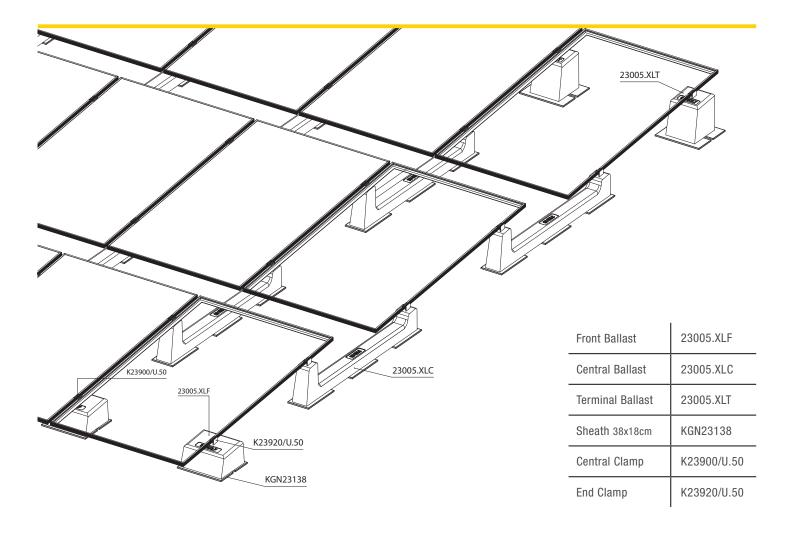
Terminale Ballast Art. 23005.XLT			
Ballast weight	45 kg	Pallet dimensions	121 cm x 76.8 cm x 44.5 cm
Quantity per pallet	12 pieces	Pallet weight	566 kg

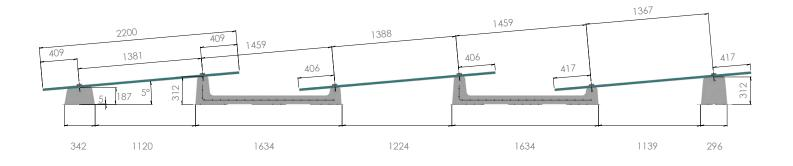






# **SYSTEM DETAIL**





#### **INFO**

- The torque applied must refer to the mechanical standard conforming to the bolt in use, with M8 stainless steel bolts using a torque of 12 - 14 Nm
- Avoid impact wrenches.
- Always refer to the information given in the panel manufacturer's installation sheet. (given is not very necessary)
- Follow the Sun Ballast® installation instructions.
- The dimensions shown are all in millimeters.
- For further information, please visit www.sunballast.en







# **TECHNICAL REQUIREMENTS**

Designation:	Designation: Unreinforced precast concrete ballast. (Inside there is an iron rod to increase mechanical elasticity)	
Article:	Sun Ballast (Patented System)	

Basic SrI, in the person of its legal representative, declares that production complies with UNI EN 206 and UNI 11104 standards, instructions, and procedures of the quality management system by UNI EN ISO 9001:2015 with TUV certification.

Any modification made to the product referred to in this declaration without the manufacturer's authorization (spelling correction) renders this declaration of technical requirements null and void. The technical characteristics of the product are listed below.

## **TECHNICAL CHARACTERISTICS**

- Exposure class: XC4;
- Strength class: C32/40;
- Minimum cement content: 340 kg/m3;
- Fire resistance class: Class 0 (Italian class) A1 (European class with ref. UNI EN 13501-1:2019);
- Maximum H2O penetration depth under pressure 500 kPa: 15 mm;
- Average H2O penetration depth under pressure 500 kPa: 10 mm;
- Weight tolerance: ±5%;
- Determination of pullout force of M8 threaded insert embedded in CLS element by direct pulling of M8 threaded bar screwed into it.

Results of the tensile test at 15 KN (1530 kg):

- No slipping of the threaded insert;
- Fracture of the threaded bar.







